Annex A – Instructional Guide

Step 1 - SingPass Registration and 2FA Setup

SingPass 2-Step Verification (2FA) is required for onboarding. If you have not registered for a SingPass or have not set up the 2FA, please visit the SingPass website (https://www.singpass.gov.sg), or scan the QR codes below to do so. Should you require further assistance, please contact SingPass Helpdesk at 6643-0555.

| SingPass Registration | 2FA Activation |
|-----------------------|----------------|
| | |

Step 2 - Download Parents Gateway Mobile App

- a. Open the Apple App Store or Google Play Store app on your mobile phone.
- b. Search for the 'Parents Gateway' mobile app, or scan the QR code below.



| For Android | For iOS |
|-------------|---------|
| | |

- c. Download and install the app onto your phone.
- d. Enable 'Allow Notifications' to receive push notifications.

Note: Supported OS Versions - Android 5.0 or later & iOS 9.1 or later

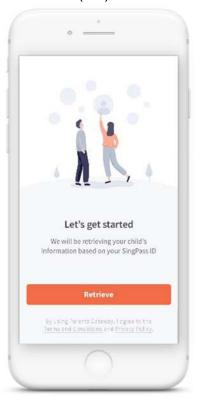
Step 3 - One-Time Onboarding

1. Tap on "Log in with SingPass"






3. Tap on "Retrieve" to retrieve your child(ren)'s information



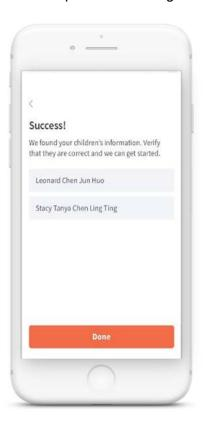
2. Log in with your SingPass (2FA)







4. Tap on "Done" to complete onboarding



 You should see your child(ren)'s school announcements and activities (if any)

